

Western Gate - Phase 2 Northampton

Linden HOMES

lindenhomes.co.uk



Linden Homes build award-winning homes across the country in prime locations, striving to create sustainable new developments.

We work with local people to create communities and we're passionate about building the right homes for our customers.

Welcome to Western Gate

Our stylish development of brand-new homes is located on the outskirts of the desirable village of Harpole, west of Northampton. Western Gate offers a contemporary collection of 2, 3, 4 and 5 bedroom homes.













A taste of local life

Western Gate is a unique development of brand new homes offering contemporary living in a vibrant village environment with rural views. It is also within easy reach of Bicester, Oxford, London and Birmingham.

A taste of local life

The western side of Northampton, puts you in the perfect location for work, rest and play with superb commuter links and easy access to amenities, entertainment and the great outdoors.

A trip to the shops

For essentials, a Tesco Express is just 2 miles away, while less than 3 miles away you'll find a Sainsburys and other large supermarkets. Northampton town centre offers a great mix of national retailers, smaller independents, and several designer boutiques, as well as weekly general markets and a monthly farmers market. The Grosvenor Shopping Centre has more than 60 stores and the town also offers well-known outlets at Nene Valley Retail Park. You'll discover many things to do nearby to keep the whole family entertained, including stately homes, Michelin star restaurants and theatres. You can unwind at a spa or stay active with tennis, golf or cricket. There are many pubs and restaurants close to the development and many popular pubs and bars in the town of Northampton The rural location of the development, means that the Northamptonshire countryside is right on your doorstep.

Location

Western Gate is located west of Northampton, on the outskirts of Harpole. This village is located less than 2 miles from the development putting Western Gate less than 5 miles from Northampton town centre, while access to the M1 is less than 4 miles away.

Western Gate's ideal location means that Towcester and Daventry are just 10 miles away, while Milton Keynes is 25 miles away. Northampton runs regular trains directly into London Euston taking around an hour. Alternatively, a drive to Milton Keynes will mean you can take a train that will get you into the City in less than 40 minutes. Heading north, the train takes about 1 hour 10 mins to Birmingham New Street and just under an hour to Birmingham International Airport.

Education

Northampton provides a great selection of schools and nurseries, and many are within a short distance of the development. With provision of settings from reception to sixth form the area provides a rich mix of state and independent schools for children of all ages in the surrounding area.

The Western Gate collection

Western Gate boasts a stunning range of 2 to 5 bedroom homes each with unique views and aspects. Discover your dream home in Northampton today.



• The Yewtree 5 bedroom home



The Carnoustie 5 bedroom home



• The Ripley 5 bedroom home



The Knightley
 4 bedroom home



• The Lytham 4 bedroom home



• The Grainger 4 bedroom home



• The Birkdale 4 bedroom home



• The Goodridge 4 bedroom home



The Aslin 4 bedroom home

Pre-sold homes

- 1 bedroom homes
- 2 bedroom homes
- 3 bedroom homes
- 4 bedroom homes



• The Portrush 4 bedroom home



The Mountford 3 bedroom home



The Emmett 3 bedroom home



• The Harcourt 2 bedroom home



- bcp bin collection pointss substation
- v visitor space



The Yewtree

5 bedroom home

Ground floor	metres	feet / inches
Kitchen	3.71×3.16	12'2" × 10'5"
Family / dining area	4.73×3.16	15'7" × 10'5"
Sittingroom	4.69×3.17	15' 5" × 10' 5"
Study	3.17 × 1.76	10' 5" × 5' 9"
First floor		

Bedroom 1	4.18 × 3.73	13'8"×12'3"
Bedroom 3	4.20×3.22	13'9"×10'7"
Bedroom 5	2.91×2.27	9'7"×7'5"

Second floor

Bedr	oom 2	4.45	x 3.22	14' 8" × 10' 7"
Bedr	oom 4	3.73	x 2.57	12'3"×8'5"
ovn	OVE	n	ldr	larder
h	hol	b	cup'd	cupboard
ds	dishwasher space	е	cyl	hot water cylinder
ws	washing machine space	e	∢ ≻	measuring points
ffzs	fridge freezer space	е		

The Yewtree X519 vt Western Gate Phase 2

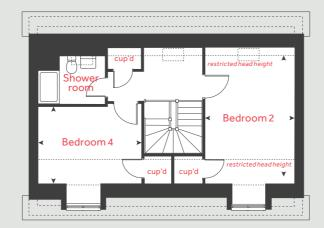
The floorplan has been produced for illustrative purposes only. Room sizes shown are between arrow points as indicated on plan. The dimensions have tolerances of + or -50mm and should not be used other than for general guidance. If specific dimensions are required, enquiries should be made to the sales consultant. The floor plans shown are not to scale. Measurements are based on the original drawings. Slight variations may occur during construction.

The illustrations shown are computer generated impressions of how the property may look and are indicative only. External details or finishes may vary on individual plots and homes may be built in either detached or attached styles depending on the development layout. Exact specifications, window styles and whether a property is left or right-handed may differ from plot to plot. Please speak to our sales consultant for specific plot details.

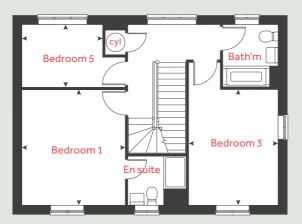


Please refer to the sales consultant for specific plot details as the illustrations shown are computer generated impressions of how the property may look so are indicative only. External details or finishes may vary on individual plots and homes may be built in either detached or attached styles depending on the development layout. Exact specifications, window styles and whether a property is left or right handed may differ from plot to plot. The floorplans shown are not to scale. Measurements are based on the original drawings. Slight variations may occur during construction.

Second floor



First floor





The Carnoustie

5 bedroom home

Ground floor	metres	feet / inches
Kitchen / family / dining room	m 5.52 x 4.40	18'2"×14'5"
Family / dining room	4.00 × 3.14	13' 1" × 10' 4"
Sitting room	6.54 x 3.67	21′5″×12′1″

First floor

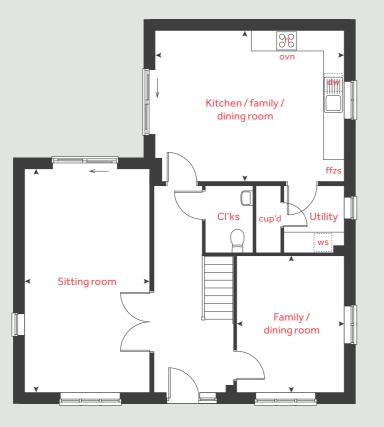
Bedroom	1	5.52 x	3.64	18'2"×11'11"
Bedroom	2	3.10×	2.78	10' 2" × 9' 2"
Bedroom	3	3.85 x 3	3.32	12'8"×10'1"
Bedroom	4	3.72×2	2.60	12'3"×8'6"
Bedroom	5	2.71×2	2.53	8'11"×8'4"
h	hob	ws	washir	ng machine space
ovn	oven	cup'd		cupboard
ffzs	fridge freezer space	< ≻		measuring points
ds	dishwasher space			

The Carnoustie | CCAR00 Western Gate Phase 2 |

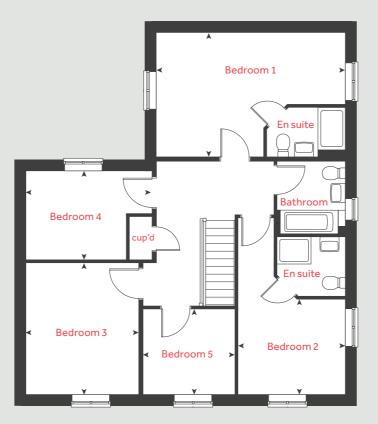
The floorplan has been produced for illustrative purposes only. Room sizes shown are between arrow points as indicated on plan. The dimensions have tolerances of + or -50mm and should not be used other than for general guidance. If specific dimensions are required, enquiries should be made to the sales consultant. The floor plans shown are not to scale. Measurements are based on the original drawings. Slight variations may occur during construction.

The illustrations shown are computer generated impressions of how the property may look and are indicative only. External details or finishes may vary on individual plots and homes may be built in either detached or attached styles depending on the development layout. Exact specifications, window styles and whether a property is left or right-handed may differ from plot to plot. Please speak to our sales consultant for specific plot details.

Ground floor



First floor



COLUMN A



The Ripley

5 bedroom home

Ground floor	metres	feet / inches
Kitchen / dining area	6.04 x 4.38	19'9"×14'5"
Living room	4.86 x 3.40	16'0"×11'2"
First floor		
Bedroom 2	3.94 x 2.85	12'11"×9'4"
Bedroom 3	3.22 x 2.85	10'7"×9'4"
Bedroom 4	3.06 x 2.16	10' 1" × 7' 1"
Bedroom 5	3.06 × 2.08	10' 1"×6' 10"

Second floor

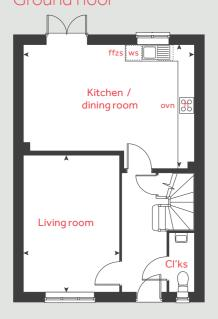
Bedroc	om 1 4	.97 x 4.	50 16' 4" × 14' 10"
h	hob	WS	washing machine space
ovn	oven	cup'd	cupboard
ffzs	fridge freezer space	< >	measuring points
ds	dishwasher space		

The Ripley | Western Gate |

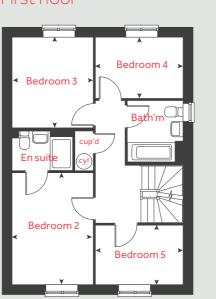
The floorplan has been produced for illustrative purposes only. Room sizes shown are between arrow points as indicated on plan. The dimensions have tolerances of + or -50mm and should not be used other than for general guidance. If specific dimensions are required, enquiries should be made to the sales consultant. The floor plans shown are not to scale. Measurements are based on the original drawings. Slight variations may occur during construction.

The illustrations shown are computer generated impressions of how the property may look and are indicative only. External details or finishes may vary on individual plots and homes may be built in either detached or attached styles depending on the development layout. Exact specifications, window styles and whether a property is left or right-handed may differ from plot to plot. Please speak to our sales consultant for specific plot details.

Ground floor







Second floor



the second s



The Knightley

4 bedroom home

Ground floor	metres	feet / inches
Kitchen / dining area	5.25 x 3.20	17' 3" × 10' 6"
Living room	5.36 x 3.22	17'7"×10'7"
Family room	3.93 x 3.21	12' 11" × 10' 7"

First floor

Bedroo	m 1 3.2	20 x 2.9	98 10'6"×9'10"
Bedroo	m 2 3.5	58 x 3.2	21 11'9" × 10'7"
Bedroo	m 3 3.3	17 × 3.0	01 10'5"×9'11"
Bedroo	m 4 3.5	52 x 2.1	11' 7" x 7' 1"
h	hob	ws	washing machine space
ovn	oven	cup'd	cupboard
ffzs	fridge freezer space	∢ ≻	measuring points
ds	dishwasher space		

The Knightley | Western Gate |

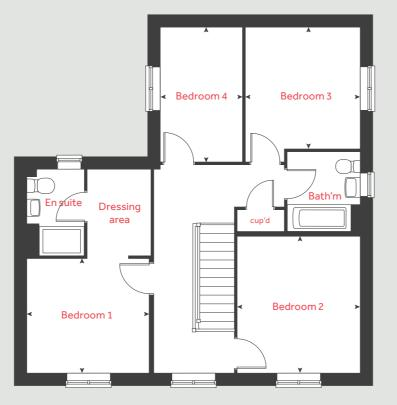
The floorplan has been produced for illustrative purposes only. Room sizes shown are between arrow points as indicated on plan. The dimensions have tolerances of + or -50mm and should not be used other than for general guidance. If specific dimensions are required, enquiries should be made to the sales consultant. The floor plans shown are not to scale. Measurements are based on the original drawings. Slight variations may occur during construction.

The illustrations shown are computer generated impressions of how the property may look and are indicative only. External details or finishes may vary on individual plots and homes may be built in either detached or attached styles depending on the development layout. Exact specifications, window styles and whether a property is left or right-handed may differ from plot to plot. Please speak to our sales consultant for specific plot details.

Ground floor



First floor



Please refer to the sales consultant for specific plot details as the illustrations shown are computer generated impressions of how the property may look so are indicative only. External details or finishes may vary on individual plots and homes may be built in either detached or attached styles depending on the development layout. Exact specifications, window styles and whether a property is left or right handed may differ from plot to plot. The floorplans shown are not to scale. Measurements are based on the original drawings. Slight variations may occur during construction.



100

The Lytham 4 bedroom home

Ground floor	metres	feet / inches
Kitchen /dining / family area	8.06 x 2.74	26' 6" × 9' 0"
Sitting room	4.83 x 3.48	15'10"×11'5"
Study	2.40 × 2.35	7'11"×7'9"

First floor

ds

Bedroor	m 1	4.28 x	2.86	14'1"×9'5"
Bedroor	m 2	4.31×	2.73	14'2"×9'0"
Bedroor	m 3	3.35 x	2.86	11'0"×9'5"
Bedroo	m 4	3.32 x	2.81	10'11"×9'3"
h	hob	ws	washi	ng machine space
ovn	oven	cup'd		cupboard
ffzs	fridge freezer space	< >		measuring points

The Lytham | LN402 Western Gate Phase 2 |

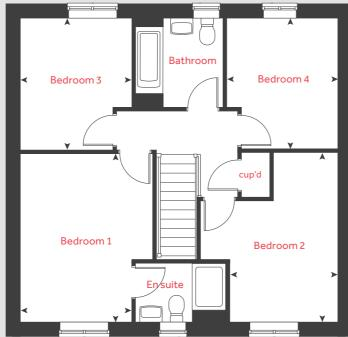
dishwasher space

The floorplan has been produced for illustrative purposes only. Room sizes shown are between arrow points as indicated on plan. The dimensions have tolerances of + or -50mm and should not be used other than for general guidance. If specific dimensions are required, enquiries should be made to the sales consultant. The floor plans shown are not to scale. Measurements are based on the original drawings. Slight variations may occur during construction.

The illustrations shown are computer generated impressions of how the property may look and are indicative only. External details or finishes may vary on individual plots and homes may be built in either detached or attached styles depending on the development layout. Exact specifications, window styles and whether a property is left or right-handed may differ from plot to plot. Please speak to our sales consultant for specific plot details.



First floor



The Grainger

4 bedroom home

Ground floor	metres	feet / inches
Kitchen / dining room	5.85 x 3.62	19'1"×11'11"
Living room	4.39 × 3.90	14'5"×12'10"

First floor

h	hob <mark>ts</mark>	tumble dryer space
Bedroom 4	3.79 × 3.11	12'6" x 10'3"
Bedroom 3	3.13 x 2.96	10'3"×9'9"
Bedroom 2	3.58 × 3.08	11'9"×10'2"
Bedroom 1	4.01 × 3.90	13' 2" × 12' 10"

 ovn
 oven
 ws
 washing machine space

 ffzs
 fridge freezer space
 cup'd
 cupboard

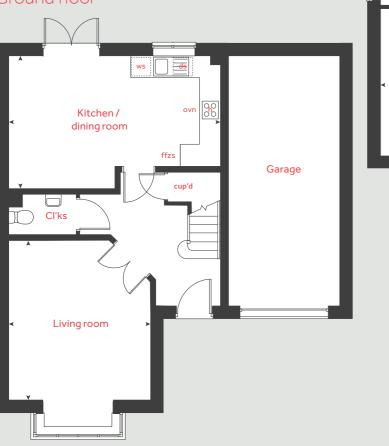
 ds
 dishwasher space
 < >
 measuring points

The Grainger | Western Gate |

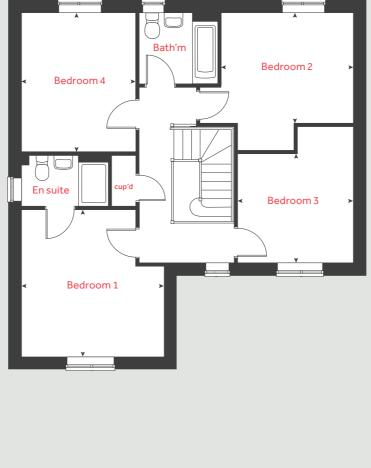
The floorplan has been produced for illustrative purposes only. Room sizes shown are between arrow points as indicated on plan. The dimensions have tolerances of + or -50mm and should not be used other than for general guidance. If specific dimensions are required, enquiries should be made to the sales consultant. The floor plans shown are not to scale. Measurements are based on the original drawings. Slight variations may occur during construction.

The illustrations shown are computer generated impressions of how the property may look and are indicative only. External details or finishes may vary on individual plots and homes may be built in either detached or attached styles depending on the development layout. Exact specifications, window styles and whether a property is left or right-handed may differ from plot to plot. Please speak to our sales consultant for specific plot details.









and The

Please refer to the sales consultant for specific plot details as the illustrations shown are computer generated impressions of how the property may look so are indicative only. External details or finishes may vary on individual plots and homes may be built in either detached or attached styles depending on the development layout. Exact specifications, window styles and whether a property is left or right handed may differ from plot to plot. The floorplans shown are not to scale. Measurements are based on the original drawings. Slight variations may occur during construction.



DA NOT NO

and the second s

and the second of the second state and second

a stated a state to a substantial to

The Birkdale

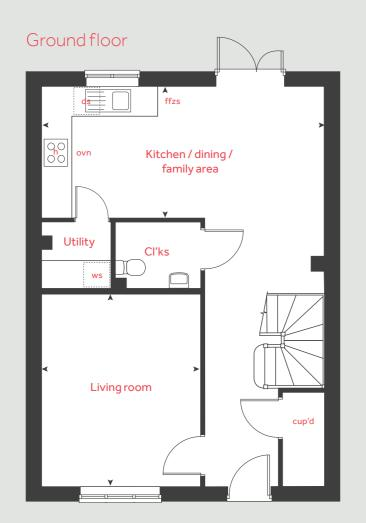
4 bedroom home

Ground floor	metres	feet / inches
Kitchen / family / dining area	6.04 x 2.87	19'10"×9'4"
Living room	4.10×3.39	13'6"×11'2"
First floor		
Bedroom 1	3.93 x 2.86	12'11"×9'5"
Bedroom 2	3.20 x 2.75	10'6"×9'0"
Bedroom 3	3.20 x 2.18	10'6" x 7'2"
Bedroom 4	3.08 x 2.08	10' 1" × 6' 10"
h hob	ws wash	ing machine space
ovn oven		cupboard
ffzs fridge freezer space	∢ ≻	measuring points
ds dishwasher space		

The Birkdale | LN301 Western Gate Phase 2 |

The floorplan has been produced for illustrative purposes only. Room sizes shown are between arrow points as indicated on plan. The dimensions have tolerances of + or -50mm and should not be used other than for general guidance. If specific dimensions are required, enquiries should be made to the sales consultant. The floor plans shown are not to scale. Measurements are based on the original drawings. Slight variations may occur during construction.

The illustrations shown are computer generated impressions of how the property may look and are indicative only. External details or finishes may vary on individual plots and homes may be built in either detached or attached styles depending on the development layout. Exact specifications, window styles and whether a property is left or right-handed may differ from plot to plot. Please speak to our sales consultant for specific plot details.



First floor





The Goodridge

4 bedroom home

Ground floor	metres	feet / inches
Kitchen / dining room	5.72 x 2.97	18'9"×9'9"
Living room	4.74 x 3.46	15'7"×11'4"

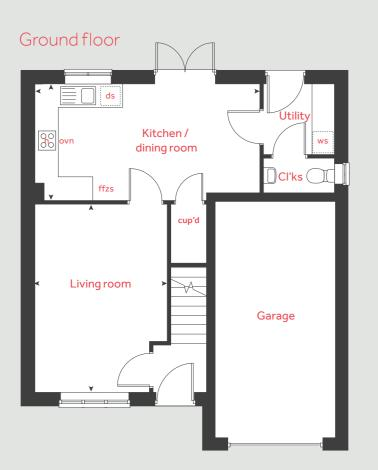
First floor

Bedroom	4.1	10 x 4.0	06 13' 4" × 13' 3"
Bedroom	12 3.4	46 x 2.9	98 11'4"×9'9"
Bedroom	13 4.3	35 x 2.5	50 14' 3" × 8' 3"
Bedroom	14 3.3	17 x 2.5	io 10' 4" x 8' 2"
h	hob	ws	washing machine space
ovn	oven	cup'd	cupboard
ffzs	fridge freezer space	< ≻	measuring points
ds	dishwasher space		

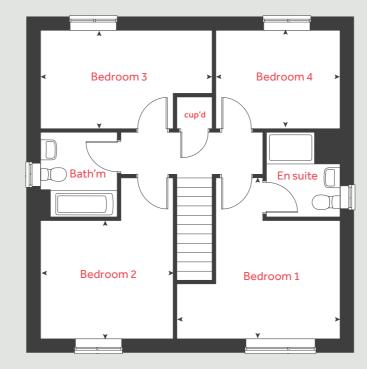
The Goodridge | Western Gate |

The floorplan has been produced for illustrative purposes only. Room sizes shown are between arrow points as indicated on plan. The dimensions have tolerances of + or -50mm and should not be used other than for general guidance. If specific dimensions are required, enquiries should be made to the sales consultant. The floor plans shown are not to scale. Measurements are based on the original drawings. Slight variations may occur during construction.

The illustrations shown are computer generated impressions of how the property may look and are indicative only. External details or finishes may vary on individual plots and homes may be built in either detached or attached styles depending on the development layout. Exact specifications, window styles and whether a property is left or right-handed may differ from plot to plot. Please speak to our sales consultant for specific plot details.



First floor



Please refer to the sales consultant for specific plot details as the illustrations shown are computer generated impressions of how the property may look so are indicative only. External details or finishes may vary on individual plots and homes may be built in either detached or attached styles depending on the development layout. Exact specifications, window styles and whether a property is left or right handed may differ from plot to plot. The floorplans shown are not to scale. Measurements are based on the original drawings. Slight variations may occur during construction.

Please note selected plots are timber frame built, internal sizes differ slightly. Please speak to sales consultant for details.

The Aslin 4 bedroom home

Ground floor	metres	feet / inches
Kitchen / dining area	4.76×2.81	15'7"×9'3"
Living room	4.98 x 3.20	16'4"×10'6"

First floor

Bedroom 2	4.19×2.76	13'9"×9'1"
Bedroom 3	3.77 x 2.77	12'4"×9'1"
Bedroom 4	3.19 x 2.12	10' 6" × 7' 0"

Second floor

Bedroor	m1 4.4	47 x 3.9	14' 8" x 12' 10"
h	hob	ws	washing machine space
ovn	oven	cup'd	cupboard
ffzs	fridge freezer space		measuring points
ds	dishwasher space	∢ ≻	

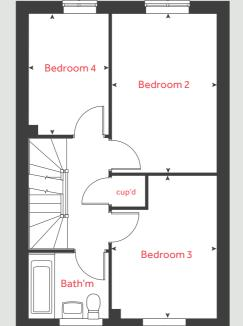
The Aslin | Part L Western Gate Phase 2 |

The floorplan has been produced for illustrative purposes only. Room sizes shown are between arrow points as indicated on plan. The dimensions have tolerances of + or -50mm and should not be used other than for general guidance. If specific dimensions are required, enquiries should be made to the sales consultant. The floor plans shown are not to scale. Measurements are based on the original drawings. Slight variations may occur during construction.

The illustrations shown are computer generated impressions of how the property may look and are indicative only. External details or finishes may vary on individual plots and homes may be built in either detached or attached styles depending on the development layout. Exact specifications, window styles and whether a property is left or right-handed may differ from plot to plot. Please speak to our sales consultant for specific plot details.







Second floor



Please refer to the sales consultant for specific plot details as the illustrations shown are computer generated impressions of how the property may look so are indicative only. External details or finishes may vary on individual plots and homes may be built in either detached or attached styles depending on the development layout. Exact specifications, window styles and whether a property is left or right handed may differ from plot to plot. The floorplans shown are not to scale. Measurements are based on the original drawings. Slight variations may occur during construction.



The Portrush

4 bedroom home

Ground floor	metres	feet / inches
Kitchen	3.39 x 2.60	11'1"×8'6"
Sitting / dining area	5.53 x 4.39	18'2"×14'5"
First floor		
Bedroom 2	4.68×3.17	15' 4" × 10' 5"
Bedroom 3	3.77×3.17	12'5"×10'5"
Bedroom 4	3.53 x 2.28	11'7"×7'6"

S	e	с	o	n	d	f	o	o	r
-	~	~	0		u		0		

Bedroor	m1 4	.95 x 4	.43 16' 3" × 14' 7"
h	hob	WS	washing machine space
ovn	oven	cup'd	cupboard
ffzs	fridge freezer space	∢ ≻	measuring points
ds	dishwasher space		

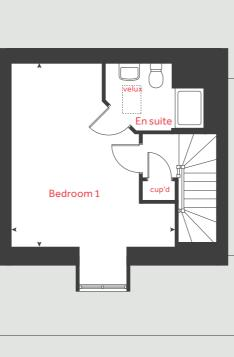
The Portrush LN404 Western Gate Phase 2

The floorplan has been produced for illustrative purposes only. Room sizes shown are between arrow points as indicated on plan. The dimensions have tolerances of + or -50mm and should not be used other than for general guidance. If specific dimensions are required, enquiries should be made to the sales consultant. The floor plans shown are not to scale. Measurements are based on the original drawings. Slight variations may occur during construction.

The illustrations shown are computer generated impressions of how the property may look and are indicative only. External details or finishes may vary on individual plots and homes may be built in either detached or attached styles depending on the development layout. Exact specifications, window styles and whether a property is left or right-handed may differ from plot to plot. Please speak to our sales consultant for specific plot details.



Second floor



Please refer to the sales consultant for specific plot details as the illustrations shown are computer generated impressions of how the property may look so are indicative only. External details or finishes may vary on individual plots and homes may be built in either detached or attached styles depending on the development layout. Exact specifications, window styles and whether a property is left or right handed may differ from plot to plot. The floorplans shown are not to scale. Measurements are based on the original drawings. Slight variations may occur during construction.

Please note selected plots are timber frame built, internal sizes differ slightly. Please speak to sales consultant for details.



The Mountford

3 bedroom home

Ground floor	metres	feet / inches
Kitchen / dining area	5.59×2.28	18' 4" × 7' 6"
Living room	5.59 x 3.12	18' 4" × 10' 3"

First floor

Bedroom 1	3.34 × 3.17	11'0"×10'5"
Bedroom 2	3.17 × 2.73	10'5"×8'11"
Bedroom 3	2.76 x 2.76	9'1"×9'1"

 h
 hob
 ws
 washing machine space

 ovn
 oven
 cup'd
 cupboard

 ffzs
 fridge freezer space
 < >
 measuring points

 ds
 dishwasher space

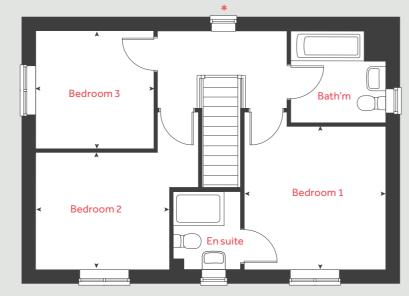
The Mountford CMOU001 Western Gate Phase 2

The floorplan has been produced for illustrative purposes only. Room sizes shown are between arrow points as indicated on plan. The dimensions have tolerances of + or -50mm and should not be used other than for general guidance. If specific dimensions are required, enquiries should be made to the sales consultant. The floor plans shown are not to scale. Measurements are based on the original drawings. Slight variations may occur during construction.

The illustrations shown are computer generated impressions of how the property may look and are indicative only. External details or finishes may vary on individual plots and homes may be built in either detached or attached styles depending on the development layout. Exact specifications, window styles and whether a property is left or right-handed may differ from plot to plot. Please speak to our sales consultant for specific plot details.

- * Window omitted to selected plots only. Please see sales consultant for further details.
- ** Door omitted to selected plots only. Please see sales consultant for further details.

First floor



Ground floor



Please refer to the sales consultant for specific plot details as the illustrations shown are computer generated impressions of how the property may look so are indicative only. External details or finishes may vary on individual plots and homes may be built in either detached or attached styles depending on the development layout. Exact specifications, window styles and whether a property is left or right handed may differ from plot to plot. The floorplans shown are not to scale. Measurements are based on the original drawings. Slight variations may occur during construction.

Please note selected plots are timber frame built, internal sizes differ slightly. Please speak to sales consultant for details.



The Emmett

3 bedroom home

Ground floor

Kitchen / dining room Living room	4.74 x 2.96	15' 7" x 9' 9" 14' 3" x 12' 4"
	4.55 x 5.70	14 5 X 12 4
First floor		
Bedroom 1	3.66 x 2.66	12'0"×8'7"
Bedroom 2	2.66 x 2.36	8'7"×7'9"
Bedroom 3	2.36×2.00	7′9″×6′7″
h ovn	hob ws washi oven cup'd	ing machine space cupboard

metres feet / inches

 ffzs
 fridge freezer space
 measuring points

 ds
 dishwasher space

The Emmett | Part L Western Gate Phase 2 |

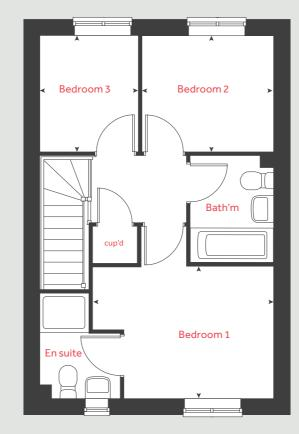
The floorplan has been produced for illustrative purposes only. Room sizes shown are between arrow points as indicated on plan. The dimensions have tolerances of + or -50mm and should not be used other than for general guidance. If specific dimensions are required, enquiries should be made to the sales consultant. The floor plans shown are not to scale. Measurements are based on the original drawings. Slight variations may occur during construction.

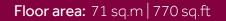
The illustrations shown are computer generated impressions of how the property may look and are indicative only. External details or finishes may vary on individual plots and homes may be built in either detached or attached styles depending on the development layout. Exact specifications, window styles and whether a property is left or right-handed may differ from plot to plot. Please speak to our sales consultant for specific plot details.

Ground floor



First floor





The Harcourt

2 bedroom home

Ground floor	metres	feet / inches
Kitchen / dining area	4.57 x 1.98	14'9"×6'6"
Living room	4.08 × 2.76	13′5″×9′1″

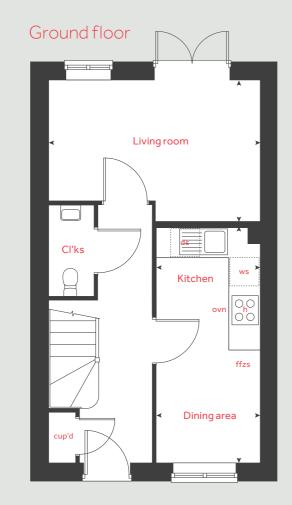
First floor

Bedroo	om 1	4.08 x 2	2.85 13'5"×9'4'	,
Bedroom 2		4.08 x 2	2.40 13'5" × 7'11'	,
h	hob	WS	washing machine space	
ovn	oven	cup'd	cupboard	
ffzs	fridge freezer space	< >	measuring points	
ds	dishwasher space			

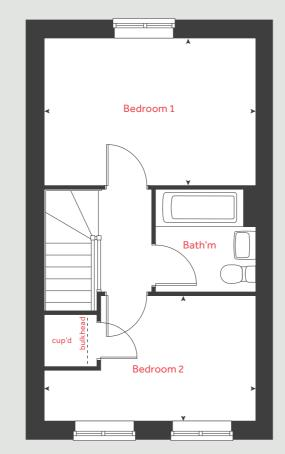
The Harcourt | Western Gate Phase 2 |

The floorplan has been produced for illustrative purposes only. Room sizes shown are between arrow points as indicated on plan. The dimensions have tolerances of + or - 50mm and should not be used other than for general guidance. If specific dimensions are required, enquiries should be made to the sales consultant. The floor plans shown are not to scale. Measurements are based on the original drawings. Slight variations may occur during construction.

The illustrations shown are computer generated impressions of how the property may look and are indicative only. External details or finishes may vary on individual plots and homes may be built in either detached or attached styles depending on the development layout. Exact specifications, window styles and whether a property is left or right-handed may differ from plot to plot. Please speak to our sales consultant for specific plot details.



First floor







Beautiful spaces for you to **Enhance**

There's nothing more exciting than reserving your new Linden home.

With Enhance, there is even more reason to look forward to moving day.

Enhance offers you the chance to personalise your new home with a wide range of options and upgrades available, it suits your needs and wants perfectly and so moving day can't come quick enough!

From customising your kitchen with stylish cupboards and worktops to having the latest modern appliances make your home more your own with **Enhance**.

Choose your tiles in the bathroom or complete your bedroom with fitted wardrobes. Whatever your style,

it's your canvas to make your own and allow your personality to sing.

The best thing is that you don't have to decide all this at the time of reserving - you can think about how you want your new home to look in the comfort of your current home. The availability of items is subject to the stage of build, and can vary by development and house type. Our sales consultants will be happy to provide you with guidance.

We're here to help you make it completely unique, so express yourself with **Enhance**.

The availability of items is subject to the stage of build and can vary by development and housetype. Our sales consultants will be pleased to provide you will a full brochure and guidance.

A home designed with you in mind



We are constantly reviewing our houses and ensuring they are everything that our customers want in a home. We are proud to have developed and launched a new range of homes.

These homes have been created to embrace modern design and styling, whilst retaining classic architectural traditions

An integral part of the design process for our new range of homes was to ensure they have a real wow factor and eye-catching kerb appeal. From designing external elevations to create attractive street scenes through to maximising the flow and size of the rooms, the homes include a variety of features to capture the attention.

The size, positioning and number of windows in our new housing collection have created bright and airy homes, this mixed in with the higher ceilings gives your property a spacious feel. The flow and layout of the new homes has been a key consideration to accommodate today's lifestyles, with a focus on future living.

With the kitchen at the heart of the home, impressive family spaces have been included within them to create sociable living areas, while attention on bedroom 1 and en suites has given the homes added desirability.

Many of the properties include popular bi-fold doors helping to bring the outside in and enhance the gardens as an extended living area. Scan me for directions



Western Gate

Sandy Lane, Harpole, Northampton NN74AP





Every care has been taken in the preparation of this brochure. Bows Homes operates a programme of continuous product development. Features, internal and external, may vary from time to time and may differ from those shown in this brochure. The development layout, landscaping and tenure of all dwellings may be subject to change throughout the course of the development.

Computer generated images, maps, photography, and imagery are intended for illustrative purposes. Features, designs, materials, and visual depictions must be treated as general guidance only. Please speak to a sales consultant for details of specific homes.

Vistry South Central Midlands region Bromwich Court, Highway Point, Gorsey Lane, Coleshill, Warwickshire B46 1JU. Telephone: 01675 437 000

Produced by the Vistry Group Design Studio. CNORW DS10976 / 09.24

