Pleasley View

Shirebrook







Pleasley View Shirebrook

A collection of 2, 3 & 4 bedroom homes located in the historic county of Derbyshire.

Situated on the edge of the town of Shirebrook, surrounded by green open space, our range of energy-efficient new homes are designed for modern family living.

In an area steeped in history, waiting to be explored is close-by Bolsover Castle and Hardwick Hall. For family days out, Sherwood Forest and Clumber Park National Trust offer a wide range of activities, plus The Peak District can be reached in under 40 minutes for all outdoor pursuits.

The town of Shirebrook itself still offers a traditional weekly market in the square as well as a great selection of amenities with a choice of supermarkets, post offices, pubs, pharmacies and eateries. Parents will also be pleased to find schools suitable for all ages.

Conveniently located, Pleasley View is accessible by both road and rail making it a great place to put down roots. Shirebrook train station is a mere 5-minute drive from the development offering regular services to Nottingham, Worksop and Mansfield. By road, the M1 is close-by for travel further afield.

Pleasley View

Shirebrook NG20 8FY | **01623 306 796**





Development layout

4 bedroom home

- The Mylne
- The Goodridge
- The Aslin
- The Burnet

3 bedroom home

- The Brook
- O The Emmett
- The Eveleigh
- The Mountford
- -
- The Vale
- The Wyatt
- The Wyatt II
- The Robin
- The Coatham

2 bedroom home

- The Harcourt
- The Harcourt II
- The Atkins
- Affordable homes

This plan has been produced for home identification purposes only and is not to scale. The development layout, landscaping and tenure of all dwellings may be subject to change throughout the course of the development. Finishes and materials may vary from those shown on the plan. Please check the details of your chosen plot and house type with the sales consultant. Development layout plan correct at time of production.



Around the local neighbourhood

- 1 Shirebrook Train station
- 2 Shirebrook Market
- 3 Aldi Supermarket
- 4 Hardwick Hall

- 5 Bolsover Castle
- 6 Shirebrook Leisure Centre
- 7 Willow Tree Family Farm
- 8 Shirebrook Academy

- 9 Mansfield Woodhouse Golf Club
- Pleasley Vale Outdoor Activity Centre
- 11 Radford & Hymas Academy
- Old Orchard Nursery
 Garden Centre

Distances shown are by road (Source: Google). Fastest journey times are shown (Source: National Rail Enquiries).



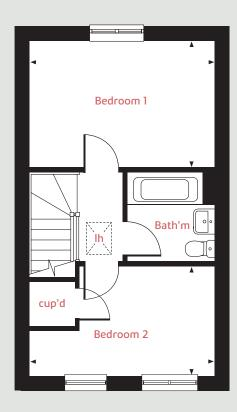


The Harcourt 2 bedroom home

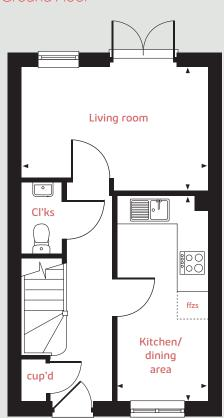
Pleasley View

Shirebrook, NG20 8FY | **01623 306 796**





Ground Floor



The Harcourt

2 bedroom home

Ground floor

Living room

4.08m x 2.75m 13'4" x 9'0"

Kitchen / dining area

4.56m x 2.00m 14'11" x 6'7"

First floor

Bedroom 1

4.08m x 2.84m 13'4" x 9'4"

Bedroom 2

4.08m x 2.41m 13'4" x 7'11"

 Ih
 lofthatch
 ffzs
 fridge freezer space

 cup'd
 cupboard
 ◄ ►
 measuring points

The illustrations shown are computer generated impressions of how the property may look and are indicative only. External details or finishes may vary on individual plots and homes may be built in either detached or attached styles depending on the development layout. Exact specifications, window styles and whether a property is left or righthanded may differ from plot to plot. Please speak to our sales consultant for specific plot details.



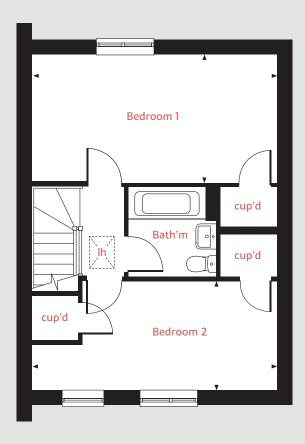


The Harcourt II 2 bedroom home

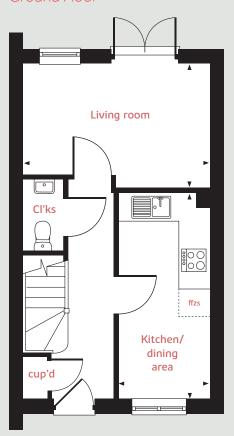
Pleasley View

Shirebrook, NG20 8FY | **01623 306 796**





Ground Floor



The Harcourt II

2 bedroom home

Ground floor

Living room

4.08m x 2.73m 13'4" x 8'11"

Kitchen / dining area

4.56m x 2.00m 14'11" x 6'7"

First floor

Bedroom 1

5.43m x 2.82m 17'9" x 9'3"

Bedroom 2

5.43m x 2.40m 17'9" x 7'10"

 Ih
 lofthatch
 ffzs
 fridge freezer space

 cup'd
 cupboard
 ◄ ►
 measuring points

The illustrations shown are computer generated impressions of how the property may look and are indicative only. External details or finishes may vary on individual plots and homes may be built in either detached or attached styles depending on the development layout. Exact specifications, window styles and whether a property is left or righthanded may differ from plot to plot. Please speak to our sales consultant for specific plot details.

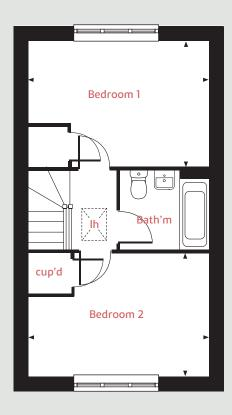




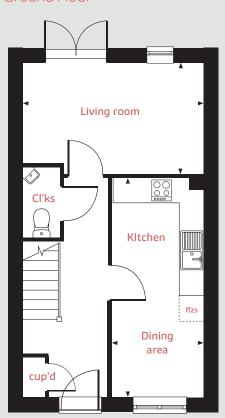
The Atkins 2 bedroom home

Pleasley View
Shirebrook, NG20 8FY | 01623 306 796





Ground Floor



The Atkins

2 bedroom home

Ground floor

Living room

4.37m x 2.71m 14'4" x 8'10"

Kitchen / dining room

5.30m x 2.23m 17'4" x 7'3"

First Floor

Bedroom 1

4.37m x 3.04 14'4" x 9'11"

Bedroom 2

3.25m x 2.99m 10'7" x 9'9"

 Ih
 loft hatch
 ffzs
 fridge freezer space

 cup'd
 cupboard
 ◀ ►
 measuring points

The illustrations shown are computer generated impressions of how the property may look and are indicative only. External details or finishes may vary on individual plots and homes may be built in either detached or attached styles depending on the development layout. Exact specifications, window styles and whether a property is left or righthanded may differ from plot to plot. Please speak to our sales consultant for specific plot details.





The Wyatt II 3 bedroom home

Pleasley View

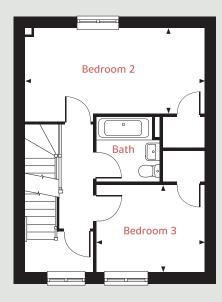
Shirebrook, NG20 8FY | **01623 306 796**



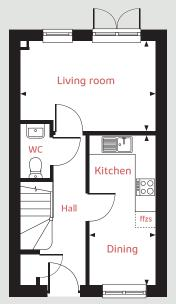
Second floor



First floor



Ground floor



The Wyatt II

3 bedroom home

Ground floor

Kitchen / dining area

4.56m x 2.01m 15'0" x 6'7"

Living room

4.08m x 2.75m 13'4" x 9'0"

First floor

Bedroom 2

5.43m x 2.61m 17'9" x 8'6"

Bedroom 3

3.29m x 2.69m 10'9" x 8'9"

Second floor

Bedroom 1

4.48m x 3.46m 14'8" x 11'4"

ffzs fridge freezer space < > measuring points

The illustrations shown are computer generated impressions of how the property may look and are indicative only. External details or finishes may vary on individual plots and homes may be built in either detached or attached styles depending on the development layout. Exact specifications, window styles and whether a property is left or righthanded may differ from plot to plot. Please speak to our sales consultant for specific plot details.



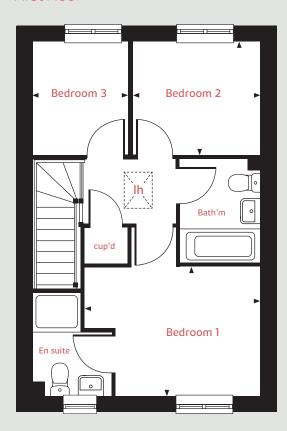


The Emmett 3 bedroom home

Pleasley View

Shirebrook, NG20 8FY | **01623 306 796**





Ground Floor



The Emmett

3 bedroom home

Ground floor

Kitchen / dining room

4.75m x 2.96m 15' 7" x 9' 8"

Living room

4.34m x 3.77m 14' 2" x 12' 4"

First Floor

Bedroom 1

3.67m x 2.68m 12'0" x 8'9"

Bedroom 2

2.67m x 2.35m 8′ 9" x 7′ 8"

Bedroom 3

2.35m x 1.99m 7' 8" x 6' 6"

 Ih
 loft hatch
 ffzs
 fridge freezer space

 cup'd
 cupboard
 ◀ ►
 measuring points

The illustrations shown are computer generated impressions of how the property may look and are indicative only. External details or finishes may vary on individual plots and homes may be built in either detached or attached styles depending on the development layout. Exact specifications, window styles and whether a property is left or righthanded may differ from plot to plot. Please speak to our sales consultant for specific plot details.



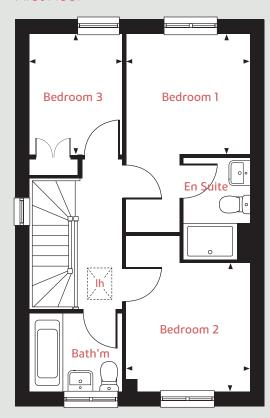


The Eveleigh 3 bedroom home

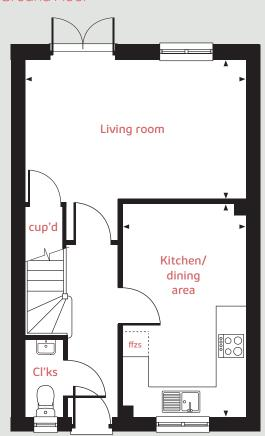
Pleasley View

Shirebrook, NG20 8FY | **01623 306 796**





Ground Floor



The Eveleigh

3 bedroom home

Ground floor

Living room

4.98m x 3.20m 16'4" x 10'6"

Kitchen / dining area

4.78m x 2.80m 15'8" x 9'2"

First Floor

Bedroom 1

2.78m x 2.72m 9'1" x 8'11"

Bedroom 2

2.90m x 2.78m 9'6" x 9'1"

Bedroom 3

3.20m x 2.12m 10'6" x 6'11"

 Ih
 loft hatch
 ffzs
 fridge freezer space

 cup'd
 cupboard
 ◀ ►
 measuring points

The illustrations shown are computer generated impressions of how the property may look and are indicative only. External details or finishes may vary on individual plots and homes may be built in either detached or attached styles depending on the development layout. Exact specifications, window styles and whether a property is left or righthanded may differ from plot to plot. Please speak to our sales consultant for specific plot details.





The Mountford 3 bedroom home

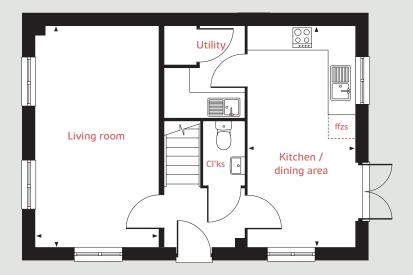
Pleasley View

Shirebrook, NG20 8FY | **01623 306 796**





Ground Floor



The Mountford

3 bedroom home

Ground floor

Living room

5.59m x 3.11m 18'4" x 10'2"

Kitchen/dining area

5.59m x 2.70m 18'4" x 8'10"

First Floor

Bedroom 1

3.36m x 3.19m 11'0" x 10'5"

Bedroom 2

3.15m x 2.75m 10'4" x 9'0"

Bedroom 3

2.76m x 2.76m 9'0" x 9'0"

lh loft hatch ◀ ► measuring points

ffzs fridge freezer space

The illustrations shown are computer generated impressions of how the property may look and are indicative only. External details or finishes may vary on individual plots and homes may be built in either detached or attached styles depending on the development layout. Exact specifications, window styles and whether a property is left or righthanded may differ from plot to plot. Please speak to our sales consultant for specific plot details.



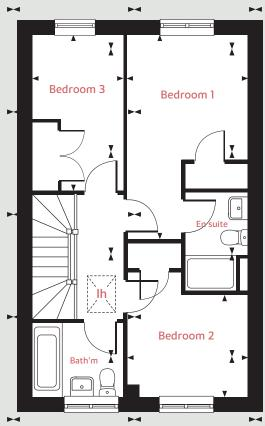


The Vale 3 bedroom home

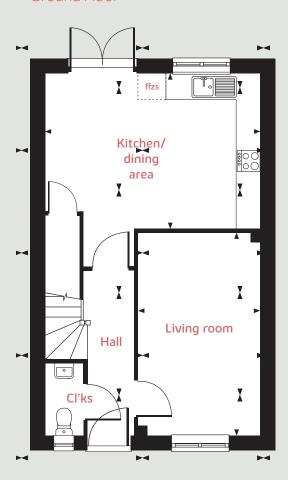
Pleasley View

Shirebrook, NG20 8FY | **01623 306 796**





Ground Floor



The Vale

3 bedroom home

Ground floor

Living room

4.77m x 2.90m 15'7" x 9'6"

Kitchen / dining area

5.09m x 3.64m 16'8" x 11'11"

First Floor

Bedroom 1

4.83m x 2.85m 15'10" x 9'4"

Bedroom 2

2.85m x 2.37m 9'4" x 7'9"

Bedroom 3

3.69m x 2.15m 12'1" x 7'0"

 Ih
 loft hatch
 ffzs
 fridge freezer space

 cup'd
 cupboard
 ◀ ▶
 measuring points

The illustrations shown are computer generated impressions of how the property may look and are indicative only. External details or finishes may vary on individual plots and homes may be built in either detached or attached styles depending on the development layout. Exact specifications, window styles and whether a property is left or righthanded may differ from plot to plot. Please speak to our sales consultant for specific plot details.





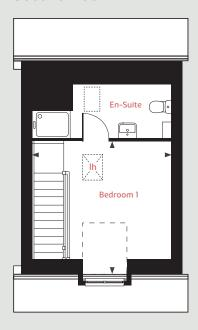
The Wyatt 3 bedroom home

Pleasley View

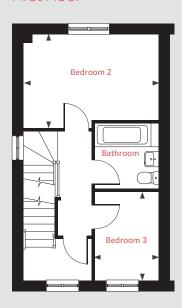
Shirebrook, NG20 8FY | **01623 306 796**



Second Floor



First Floor



Ground Floor



The Wyatt

3 bedroom home

Ground floor

Living room

4.08m x 2.75m 13'4" x 9'0"

Kitchen/dining area

4.56m x 2.01m 15'0" x 6'7"

First Floor

Bedroom 2

4.08m x 2.84m 13'4" x 9'4"

Bedroom 3

2.41m x 1.93m 7'11" x 6'4"

Second Floor

Bedroom 1

3.42m x 3.02m 11'3" x 9'11"

 Ih
 loft hatch
 ffzs
 fridge freezer space

 cup'd
 cupboard
 ◀ ►
 measuring points

The illustrations shown are computer generated impressions of how the property may look and are indicative only. External details or finishes may vary on individual plots and homes may be built in either detached or attached styles depending on the development layout. Exact specifications, window styles and whether a property is left or righthanded may differ from plot to plot. Please speak to our sales consultant for specific plot details.



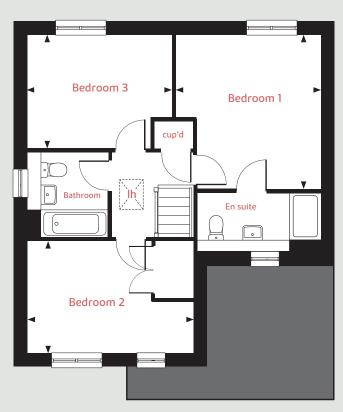


The Coatham 3 bedroom home

Pleasley View

Shirebrook, NG20 8FY | **01623 306 796**





Ground Floor



The Coatham

3 bedroom home

Ground floor

Living room

4.77m x 3.30m 15'7" x 10'9"

Kitchen / dining area

5.68 x 3.30m 18'7" x 10'9"

First Floor

Bedroom 1

3.97m x 3.72m 13'0" x 12'2"

Bedroom 2

4.28m x 2.88 14'0" x 9'5"

Bedroom 3

3.76m x 2.94m 12'4" x 9'7"

 Ih
 loft hatch
 ffzs
 fridge freezer space

 cup'd
 cupboard
 ◀ ►
 measuring points

The illustrations shown are computer generated impressions of how the property may look and are indicative only. External details or finishes may vary on individual plots and homes may be built in either detached or attached styles depending on the development layout. Exacts pecifications, window styles and whether a property is left or righthanded may differ from plot to plot. Please speak to our sales consultant for specific plot details.





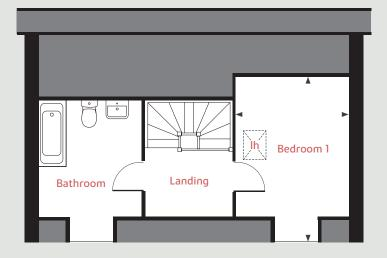
The Brook 3 bedroom home

Pleasley View

Shirebrook, NG20 8FY | **01623 306 796**



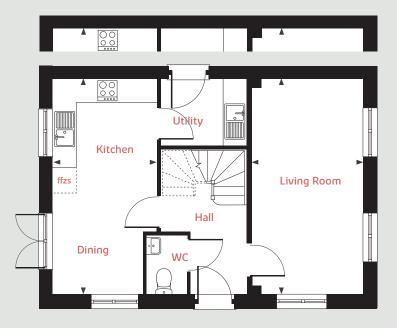
Second Floor



First Floor



Ground Floor



The Brook

3 bedroom home

Ground Floor

ffzs	fridge freezer space	
lh	loft hatch	■ measuring points
3.63r	m x 2.96m	11'10'' x 9'8''
Bedr	oom 1	
Seco	nd Floor	
3.87r	m x 2.98m	12'8'' x 9'9''
Bedr	oom 3	
5.64r	m x 2.72m	18'6" × 8'11"
Bedr	oom 2	
First	Floor	
5.64r	m x 2.98m	18'6'' x 9'9''
Livin	g	
	m x 2.74m	18'6" x 8'11"
Kitch	en/dining	

The illustrations shown are computer generated impressions of how the property may look and are indicative only. External details or finishes may vary on individual plots and homes may be built in either detached or attached styles depending on the development layout. Exacts specifications, window styles and whether a property is left or righthanded may differ from plot to plot. Please speak to our sales consultant for specific plot details.





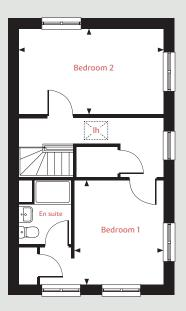
The Robin 3 bedroom home

Pleasley View

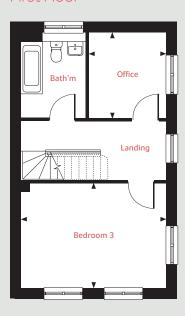
Shirebrook, NG20 8FY | **01623 306 796**



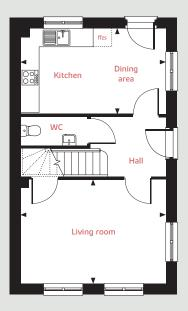
Second Floor



First Floor



Ground Floor



The Robin

3 bedroom home

Ground Floor

Kitchen/dining 2.83m x 4.79m Living room 3.45m x 4.79m	9'3" x 15'8" 11'3" x 15'8"
First Floor	
Bedroom 3	
3.45m x 4.79m	11'3" × 15'8"
Office	
2.84m x 2.70m	9'3'' x 8'10''
Second Floor	
Bedroom 1	
3.45m x 4.00m	11'3'' x 13'1''
Bedroom 2	21-11
2.83m x 4.79m	9'3'' x 15'8''

loft hatch

fridge freezer space

measuring points

The illustrations shown are computer generated impressions of how the property may look and are indicative only. External details or finishes may vary on individual plots and homes may be built in either detached or attached styles depending on the development layout. Exact specifications, window styles and whether a property is left or righthanded may differ from plot to plot. Please speak to our sales consultant for specific plot details.





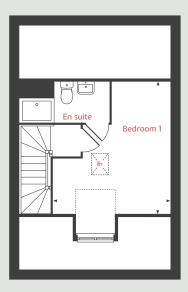
The Aslin 4 bedroom home

Pleasley View

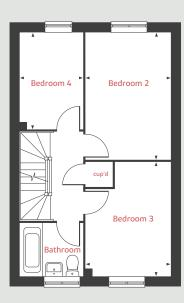
Shirebrook, NG20 8FY | **01623 306 796**



Second Floor



First Floor



Ground Floor



The Aslin

4 bedroom home

Ground Floor

Kitchen/dining area

4.78m x 2.80m 15′ 6″ x 9′ 2″ Living room

4.98m x 3.19m 16' 4" x 10' 5"

First Floor

Bedroom 2

4.19m x 2.52m 13' 9" x 8' 3"

Bedroom 3
3.78m x 2.77m 12' 4" x 9' 0"

Bedroom 4
3.19m x 2.37m 10' 6" x 7' 9"

Second Floor

Bedroom 1

4.45m x 3.88m 14' 7" x 12' 8"

Ih loft hatch ffzs fridge freezer space cup'd cupboard ◀ ▶ measuring points

The illustrations shown are computer generated impressions of how the property may look and are indicative only. External details or finishes may vary on individual plots and homes may be built in either detached or attached styles depending on the development layout. Exact specifications, window styles and whether a property is left or righthanded may differ from plot to plot. Please speak to our sales consultant for specific plot details.





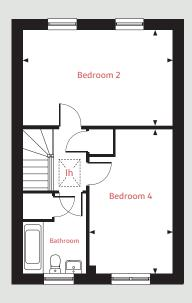
The Burnet 4 bedroom home

Pleasley View

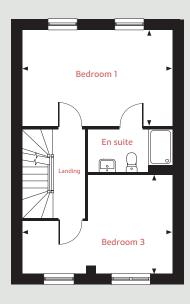
Shirebrook, NG20 8FY | **01623 306 796**



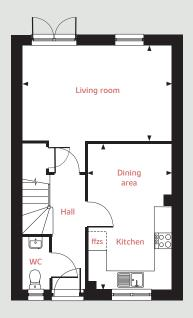
Second Floor



First Floor



Ground Floor



The Burnet

4 bedroom home

Ground Floor

Living room

4.98m x 3.19m 16'4" x 10'6"

Kitchen/dining area

4.78m x 2.80m 15'8" x 9'2"

First Floor

Bedroom 1

4.98m x 3.67m 16'4" x 12'0"

Bedroom 3

4.98m x 2.78m 16'4" x 9'1"

Second Floor

Bedroom 2

4.98m x 3.50m 16'4" x 11'6"

Bedroom 4

4.47m x 2.78m 14'8" x 9'1"

lh lofthatch ◀ ► measuring points

ffzs fridge freezer space

The illustrations shown are computer generated impressions of how the property may look and are indicative only. External details or finishes may vary on individual plots and homes may be built in either detached or attached styles depending on the development layout. Exact specifications, window styles and whether a property is left or righthanded may differ from plot to plot. Please speak to our sales consultant for specific plot details.



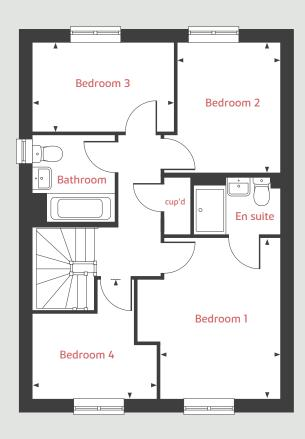


The Mylne 4 bedroom home

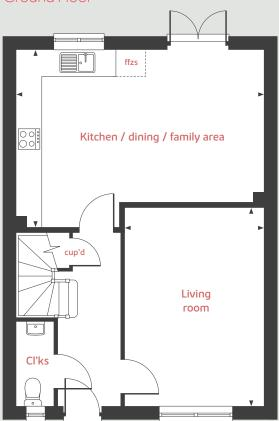
Pleasley View

Shirebrook, NG20 8FY | **01623 306 796**





Ground Floor



The Mylne

4 bedroom home

Ground floor

Living room 4.83m x 3.39m

15'10'' x 11'1''

Kitchen/dining/family area

6.04m x 4.37m 19'9" x 14'4"

First Floor

Bedroom 1

3.95m x 3.46m 12'11" x 11'4"

Bedroom 2

3.20m x 2.57m 10'6" x 8'5"

Bedroom 3

3.39m x 2.20m 11'1" x 7'3"

Bedroom 4

3.10m x 2.10m 10'2" x 6'11"

ffzs fridge freezer space ◀ ► measuring points cup'd cupboard

The illustrations shown are computer generated impressions of how the property may look and are indicative only. External details or finishes may vary on individual plots and homes may be built in either detached or attached styles depending on the development layout. Exact specifications, window styles and whether a property is left or righthanded may differ from plot to plot. Please speak to our sales consultant for specific plot details.



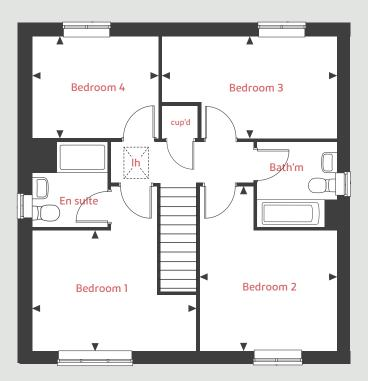


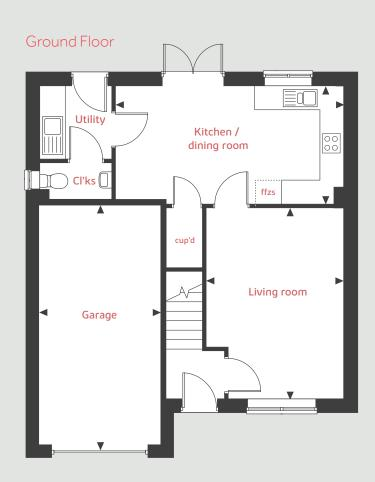
The Goodridge 4 bedroom home

Pleasley View

Shirebrook, NG20 8FY | **01623 306 796**







The Goodridge

4 bedroom home

Ground floor

Living Room

4.74m x 3.46m 15'7" x 11'4"

Kitchen/Dining Area

5.72m x 2.97m 18'9" x 9'9"

First Floor

Bedroom 1

4.07m x 2.98m 13'4" x 9'10"

Bedroom 2

3.46m x 2.98m 11'4" x 9'10"

Bedroom 3

4.36m x 2.50m 14'3" x 8'3"

Bedroom 4

3.17m x 2.50m 10'5" x 8'3"

 Ih
 loft hatch
 ffzs
 fridge freezer space

 cup'd
 cupboard
 ◄ ►
 measuring points

The illustrations shown are computer generated impressions of how the property may look and are indicative only. External details or finishes may vary on individual plots and homes may be built in either detached or attached styles depending on the development layout. Exact specifications, window styles and whether a property is left or righthanded may differ from plot to plot. Please speak to our sales consultant for specific plot details.





Specification

We give you so much more

Pleasley View

Shirebrook NG20 8FY | **01623 306 796**



Specification

Linden

We give you so much more

Each home will be independently surveyed during construction by the NHBC, who will issue their 10 year warranty certificate on completion of the home.

by the NTBC, who will issue their 10 year warrantly certificate										
on completion of the home.	2 bedroom	The Harcourt	The Harcourt II	The Atkins	3 bedroom	The Eveleigh	The Emmett	The Mountford	The Vale	The Wyatt
Kitchen						•		•		
Symphony Koncept range kitchen with laminate worktop			•	•		•	•	•	•	
Stainless steel sink and drainer (single bowl) with chrome mixer tap		•	•	•		-	•	•	•	-
Stainless steel sink and drainer (single bowl) with chrome mixer tap in utility								•		
Indesit Ceramic hob (60cm) with Indesit built-in single under oven, with stainless steel splashback and integrated silver hood.		•	-	•		•	•	•	•	•
Indesit Ceramic hob (60 cm) with built-in single under oven, with stainless steel splashback and 60cm stainless steel charcoal filtered chimney hood.										
White pendant light holder		•	-	•		-	•	•	•	•
Fridge/ freezer space		•	•	•		-	•	•	•	•
Space for integrated dishwasher with plumbing and electrics		•	•	•		-	•	•	•	-
Space for washing machine with plumbing and electrics in kitchen		•	•	•		-	•		•	
Space for washing machine with plumbing and electrics in utility								•		
Bathroom, en suite(s)										
Contemporary white sanitaryware										
Close Coupled WC to cloakroom		•	•			-	•	•	•	
Low profile shower tray with glass enclosure in ensuite						-	•	•	•	
Handheld hair wash attachment in bathroom						-		•	•	
Shower over the bath		•	•	•						
Choice of standard Porcelanosa wall tiling (splashback, 450mm height over bath, and full-height to shower cubicle)		•	•	•		•	•		•	•
White batten light holder						•		•	•	
Doors & Windows					.					
Front door with multi-point security locking system and security chain		•	•	•		•	•	•	•	•
PVCu double glazing to windows		•	-	•		-	•	-	-	-
Double glazed PVCu French doors		•	-	•		-	•	-	-	-
Internal ladder door style pre-primed with Brass Satin finish handles		•	-	•		-	•	•	•	-
Paving outside French/bifold door and path to garage personnel door (where applicable)		•	•	•		•	•	•	•	•
Other										
White painted walls and smooth white ceilings				•		•			•	
TV point to lounge and family room (where applicable)		•	•	•		-	•	•	•	
Master telephone socket to lounge and study where applicable		•	•	•		-	•	•	•	
Air Source Heat Pump		•	•	•		-	•	•	•	•
Thermostatic valves to all radiators (with the exception of rooms with separate thermostat control)		-	•	•		•	•	•	-	-
Contemporary lantern to front door and wiring only to the rear door		-	-	•		-	•	•	•	-
Mains wired smoke detectors with battery back-up		•	•	-			•	•	•	
Power and lighting to garage (where in curtilage of the plot)		•	•	-		-	•	-	•	
Enclosed fenced rear garden, and garden gate (where applicable).		•	-	•		-	•	•	•	-
NHBC Buildmark cover		•	•	•		•	•	•	•	-
First two years' customer service support from Linden Homes		•	•	•		-	•	-	•	
					, !					

Specification (continued)

Linden

We give you so much more

Each home will be independently surveyed during construction by the NHBC, who will issue their 10 year warranty certificate on completion of the home.

	3 bedroom	The Wyatt II	The Robin	The Coatha	The Brook	4 bedroom	The Mylne	The Goodric	The Aslin	The Burnet
Kitchen										
Symphony Koncept range kitchen with laminate worktop			•	•	•		•	•	•	
Stainless steel sink and drainer (single bowl) with chrome mixer tap			-	•	•		-	•	•	
Stainless steel sink and drainer (single bowl) with chrome mixer tap in utility				-	-			•		
Indesit Ceramic hob (60cm) with Indesit built-in single under oven, with stainless steel splashback and integrated silver hood.		•	•	•						
Indesit Ceramic hob (60 cm) with built-in single under oven, with stainless steel splashback and 60cm stainless steel charcoal filtered chimney hood.					•		•	-	•	•
White pendant light holder			•	•	-			•	•	
Fridge/ freezer space			•	•	-			•	•	
Space for integrated dishwasher with plumbing and electrics			•	•						
Space for washing machine with plumbing and electrics in kitchen			•							
Space for washing machine with plumbing and electrics in utility				•						
Bathroom, en suite(s)	_									
Contemporary white sanitary ware				•						
Close Coupled WC to cloakroom			-	-	-			•	-	
Low profile shower tray with glass enclosure in ensuite			•	•						
Handheld hair wash attachment in bathroom			•	•						
Shower over the bath										
Choice of standard Porcelanosa wall tiling (splashback, 450mm height over bath, and full-height to shower cubicle)		•	•	•	-		•	-	•	•
White batten light holder			-	-	-					•
Doors & Windows	_									
Front door with multi-point security locking system and security chain			•	•	•		•	•	•	
PVCu double glazing to windows			•	•	•		•	•	•	
Double glazed PVCu French doors			•	•	•		•	•	•	
Internal ladder door style pre-primed with Brass Satin finish handles			•	•	•		•	•	•	
Paving outside French/bifold door and path to garage personnel door (where applicable)			•	•	•		•			
Other										
White painted walls and smooth white ceilings				•	•			•		
TV point to lounge and family room (where applicable)			•	•				•		
Master telephone socket to lounge and study where applicable			•	•	•		-	•		
Air Source Heat Pump			•	•						
Thermostatic valves to all radiators (with the exception of rooms with separate thermostat control)			-	-	-		-	•	•	
Contemporary lantern to front door and wiring only to the rear door			-	-	-		-		•	
Mains wired smoke detectors with battery back-up			-	-				•		
Power and lighting to garage (where in curtilage of the plot)			-	-						•
Enclosed fenced rear garden, and garden gate (where applicable).			-	-						
NHBC Buildmark cover			-	-	-			-	-	
First two years' customer service support from Linden Homes			•	•	•					